HYBRID TVS COMPONENT



DESCRIPTION

The PHYTVSxxxV3 series is a patent pending hybrid state-of-the-art semiconductor technology intended for AC power transient protection. This series is designed to protect critical industrial and consumer applications, where a reliable overvoltage soluion with lower clamping voltage is required. The PHYTVSxxxV3 series technology is an ideal replacement for surface mount Metal Oxide Varistors (MOV), offering a more robust product in a small form factor that does not present a wear-out mechanism that is common with MOVs, thus extending signficantly its operation lifetime.

FEATURES

- Compatible with IEC 61000-4-2 (ESD): Level 4 Air ±15kV, Contact ±8kV
- Compatible with IEC 61000-4-4 (EFT): 40A
- Compatible with IEC 61000-4-5 (Surge): L-L Class 2, 250Apk, 8/20μs, 500V with Req = 2 Ohms
- Bidirectional Operation 50/60/400Hz AC Lines
- Very Low Clamping Voltage
- Form Factor Compatible with SMT 3225
- Available for SMT Reflow Soldering
- Low Profile and Space Saving Package
- Operating Temperature -55 to +125°C
- RoHS Compliant
- REACH Compliant

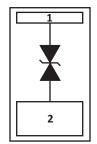
MECHANICAL CHARACTERISTICS

- Molded DFN-2-KW Package
- Approximate Weight: 2.5 grams
- Lead-Free Tin Matte Plating
- Solder Reflow Temperature: 260-270°C, 10 seconds
- 12mm Tape and Reel Per EIA Standard 481
- Flammability Rating UL 94V-0

APPLICATIONS

- Power Adapters
- Home Appliances
- Industrial Equipment Automation Controls
- Instrumentation
- SMART Meters

PIN CONFIGURATION



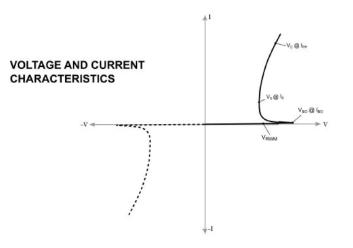
TYPICAL DEVICE CHARACTERISTICS

05594

MAXIMUM RATINGS @ 25°C Unless Otherwise Specified							
PARAMETER	SYMBOL	VALUE	UNITS				
Peak Pulse Current (8/20µs) - per IEC 61000-4-5	I _{pp}	250	А				
Storage Temperature	Т _{stg}	-55 to 125	°C				
Operating Temperature	T,	-55 to 125	°C				
ESD Rating per IEC 61000-4-2 - Contact	-	±30	kV				
ESD Rating per IEC 61000-4-2 - Air	-	±30	kV				

ELECTRICAL CHARACTERISTICS PER LINE @ 25°C Unless Otherwise Specified									
PART NUMBER	MARKING CODE	TYPICAL OPERATING VOLTAGE	MINIMUM REVERSE WORKING VOLTAGE	MAXIMUM REVERSE SWITCHING REVERSE BREAKOVER CURRENT VOLTAGE		SWITCHING CURRENT			
		V _{RMS} VOLTS	V _{RWM} VOLTS	V _{BO} VOLTS	I _{во} mA	V _s V	l _s mA		
PHYTVS125V3	125V3	125	200	220	1.0	110	100.0		
PHYTVS250V3	250V3	250	375	420	1.0	200	100.0		
PHYTVS277V3	277V3	277	410	440	1.0	220	100.0		

ELECTRICA	ELECTRICAL CHARACTERISTICS PER LINE @ 25°C Unless Otherwise Specified									
PART NUMBER	MAXIMUM REVERSE LEAKAGE CURRENT @V _{RWM} Ι _R μΑ	MAXIMUM CLAMPING VOLTAGE V _c VOLTS	MAXIMUM PEAK PULSE CURRENT (8/20µs) I _{PP} A	MAXIMUM OFF-STATE CAPACITANCE @ 1MHz, 0V C _o pF						
PHYTVS125V3	10.0	130	250	80.0						
PHYTVS250V3	10.0	230	250	80.0						
PHYTVS277V3	10.0	250	250	80.0						



TYPICAL DEVICE CHARACTERISTICS

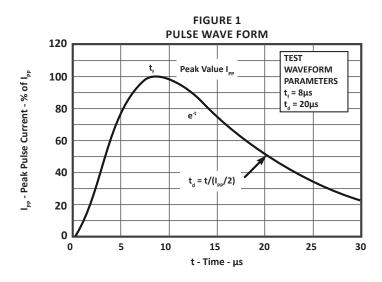
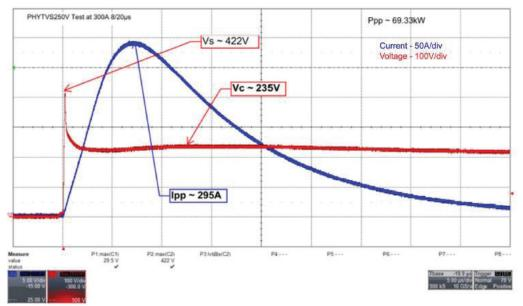


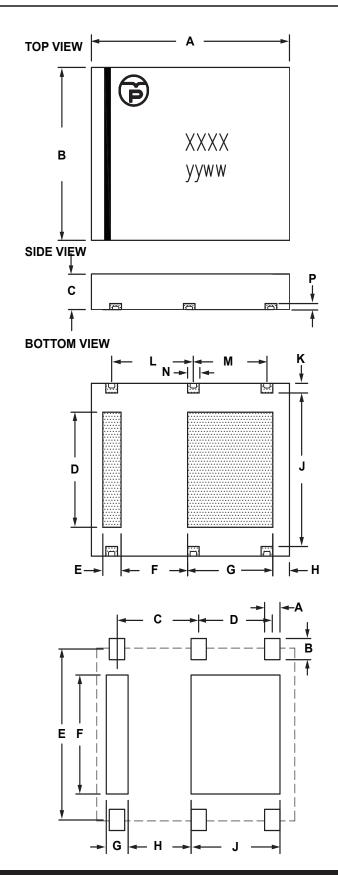
FIGURE 2 DYNAMIC PERFORMANCE EXAMPLE UNDER SURGE PULSE - 8/20µs



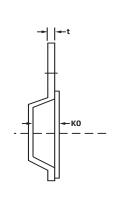
PACKAGE INFORMATION

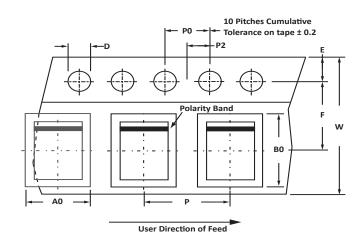
OUTLINE DIMENSIONS								
DIM	MILLIN	IETERS	INC	ICHES				
DIIVI	MIN	MAX	MIN	MAX				
А	7.52	7.75	0.296	0.304				
В	6.50	6.70	0.256	0.264				
С	1.93	2.13	0.076	0.084				
D	3.96	4.16	0.156	0.164				
E	0.68	0.84	0.027	0.033				
F	2.69	2.85	0.106	0.112				
G	3.12	3.28	0.123	0.129				
Н	0.42	0.58	0.017	0.023				
J	5.51	5.67	0.217	0.223				
к	0.44	0.56	0.018	0.022				
L	3.4	49	0.1	.37				
М	2.	54	0.1	.00				
N	0.60	0.70	0.024	0.028				
Р	0.20 0.30 0.008 0.0							
	NOTES 1. Dimensions are exclusive of mold flash and metal burrs.							

	PCB PAD LAYOUT DIMENSIONS									
DIM	MILLIN	1ETERS	INCHES							
DIN	MIN	MAX	MIN	MAX						
А	0.80	0.95	0.032	0.038						
В	1.07	1.22	0.042	0.048						
С	C 3.49 0.137									
D	2.54 0.100									
E	6.	54	0.258							
F	4.22	4.32	0.165	0.171						
G	0.92	1.02	0.036	0.040						
н	2.52	2.62	0.098	0.104						
J	J 3.36 3.46 0.130 0.138									
NOTES 1. Sugge	NOTES 1. Suggested solder print uses some dimensions as PCB pad layout.									



TAPE AND REEL





SPECIFICATIONS												
REEL DIA.	TAPE WIDTH	A0	В0	ко	D	E	F	w	PO	P2	Р	tmax
330mm (13")	16mm	6.8 ± 0.10	7.8 ± 0.10	2.16 ± 0.10	1.50 ± 0.10	1.75 ± 0.10	3.50±0.05	16.00 ± 0.30	4.00 ± 0.10	2.00 ± 0.05	8.00 ± 0.10	0.25
NOTES												

1. Dimensions are in millimeters.

2. Surface mount product is taped and reeled in accordance with EIA-481.

3. Suffix - T13 = 13" Reel - 2,500 pieces per 16mm tape.

4. Marking on Part - marking code (see page 2), date code, logo and polarity band (Unidirectional only).

ORDERING INFORMATION								
BASE PART NUMBER (XXX=VOLTAGE) LEADFREE SUFFIX TAPE SUFFIX QTY/REEL REEL SIZE TUBE QTY								
PHYTVSxxxV3	n/a	-T13	2500	13"	n/a			
This device is only available in a Lead-Free configuration.								

PHYTVSxxxV3 Series

COMPANY INFORMATION

RTCA DO-160G COMPLIANT PRODUCT

COMPANY PROFILE

In business more than 20 years, ProTek Devices[™] is a privately held semiconductor company. The company offers a product line of overvoltage protection and overcurrent protection components. These include transient voltage suppressor array (TVS arrays) avalanche breakdown diode, steering diode TVS array and electronics SMD chip fuses. These components deliver circuit protection in electronic systems from numerous overvoltage and overcurrent events. They include lightning; electrostatic discharge (ESD); nuclear electromagnetic pulses (NEMP); inductive switching; and electromagnetic interference (EMI) / radio frequency interference (RFI). ProTek Devices also offers LED wafer die for ESD protection and related high frequency products.

CONTACT US

Corporate Headquarters

2929 South Fair Lane Tempe, Arizona 85282 USA

By Telephone

General: 602-431-8101 Sales: & Marketing: 602-414-5109 Customer Service: 602-414-5114 Product Technical Support: 602-414-5107

By Fax

General: 602-431-2288

By E-mail:

Asia Sales: <u>asiasales@protekdevices.com</u> Europe Sales: <u>europesales@protekdevices.com</u> U.S. Sales: <u>ussales@protekdevices.com</u> Distributor Sales: <u>distysales@protekdevices.com</u> Customer Service: <u>service@protekdevices.com</u> Technical Support: <u>support@protekdevices.com</u>

ProTek Devices (Asia Pacific) Pte. Ltd.

8 Ubi Road 2, #06-19 Zervex Singapore - 408538 Tel: +65-67488312 Fax: +65-67488313

Web

www.protekdevices.com

COPYRIGHT © ProTek Devices 2020 - This literature is subject to all applicable copyright laws and is not for resale in any manner.

SPECIFICATIONS: ProTek reserves the right to change the electrical and or mechanical characteristics described herein without notice.

DESIGN CHANGES: ProTek reserves the right to discontinue product lines without notice and that the final judgement concerning selection and specifications is the buyer's and that in furnishing engineering and technical assistance. ProTek assumes no responsibility with respect to the selection or specifications of such products. ProTek makes no warranty, representation or guarantee regarding the suitability of its products for any particular purpose, nor does ProTek assume any liability arising out of the application or use of any product or circuit and specifically disclaims any and all liability without limitation special, consequential or incidental damages.

LIFE SUPPORT POLICY: ProTek Devices products are not authorized for use in life support systems without written consent from the factory.