ESD PROTECTION FOR IN-VEHICLE NETWORKS



DESCRIPTION

The PAM1IVN27 is an ESD protection device in a small SOD-323 surface mount package that is designed to protect automotive in-vehicle bus lines from the damage caused by Electrostatic Discharge (ESD) and other transients.

FEATURES

- Compatible with IEC 61000-4-2 (ESD): Air \pm 30kV, Contact \pm 30kV
- Compatible with IEC 61000-4-4 (EFT)
- Compatible with IEC 61000-4-5 (Surge): 5A
- Bidirectional Configuration
- 135 Watts Peak Pulse Power per Line(tp = 8/20µs)
- Low Clamping Voltage
- Ultra Low Leakage Current: 1nA Typical
- RoHS Compliant
- REACH Compliant

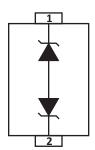
MECHANICAL CHARACTERISTICS

- Molded JEDEC SOD-323 Package
- Approximate Weight: 5 milligrams
- Lead-Free Pure-Tin Plating (Annealed)
- Solder Reflow Temperature:
- Pure-Tin Sn, 100: 260-270°C
- 8mm Tape and Reel Per EIA Standard 481
- Flammability Rating UL 94V-0

APPLICATIONS

- CANBus
- LINBus
- FlexRay
- SENT

PIN CONFIGURATION



TYPICAL DEVICE CHARACTERISTICS

05572

MAXIMUM RATINGS @ 25°C Unless Otherwise Specified							
PARAMETER	SYMBOL	VALUE	UNITS				
Peak Pulse Current, tp = 8/20µs	I _{PPM}	5	Amps				
Peak Pulse Power (tp = 8/20µs) - See Figure 1	P _{pp}	135	Watts				
Junction Temperature	T,	-55 to 150	°C				
Storage Temperature	Τ _{stg}	-65 to 150	°C				
Ambient Temperature	T _A	-55 to 150	°C				
ESD Voltage Rating per IEC 61000-4-2 (Air and Contact)	V _{ESD}	±30	kV				

ELECTRICAL CHARACTERISTICS PER LINE @ 25°C Unless Otherwise Specified								
PART NUMBER	DEVICE MARKING	RATED STAND-OFF VOLTAGE	FF BREAKDOWN CLAMPING LEAKAGE CAPACITA					
		V _{WM} VOLTS	@ 1mA V _(BR) VOLTS	@ I _p = 3A V _c VOLTS	@V _{₩M} I _D nA	@0V, 1MHz C pF		
PAM1IVN27	27V	27.0	28.0	45	50	20		

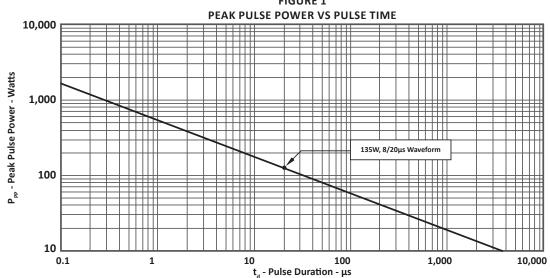
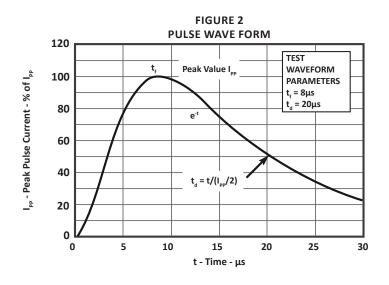
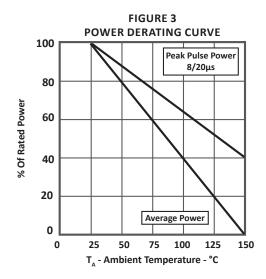
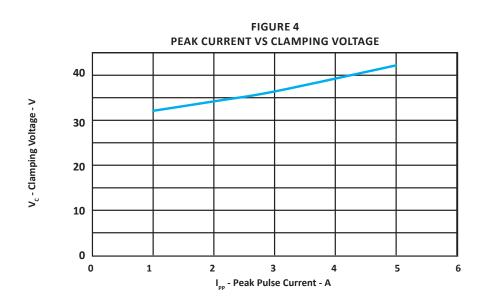


FIGURE 1

TYPICAL DEVICE CHARACTERISTICS







SOD-323 PACKAGE INFORMATION

OUTLINE DIMENSIONS								
DIM	MILLIN	IETERS	INCHES					
	MIN	MAX	MIN	MAX				
А	1.60	1.90	0.063	0.075				
В	1.15	1.45	0.045	0.057				
С	2.39	2.70	0.094	0.106				
D	0.80	1.10	0.031	0.043				
E	0.25	0.40	0.010	0.016				
F	0.10	0.20	0.004	0.008				
н	-	0.10	-	0.004				
L	0.20	-	0.008	-				

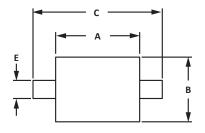
NOTES

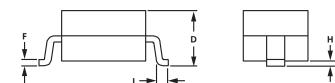
05572

1. Controlling dimension: millimeters.

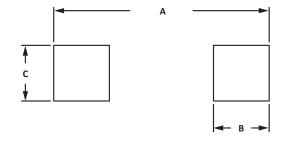
2. Dimensioning and tolerances per ANSI Y14.5M, 1985.

3. Dimensions are exclusive of mold flash and metal burrs.



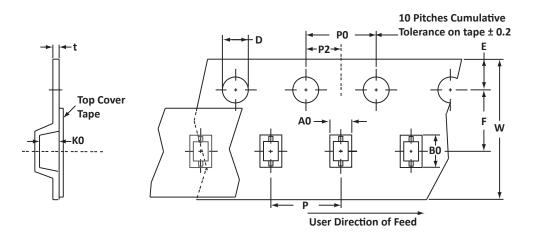


PAD LAYOUT DIMENSIONS								
DIM	MILLIN	IETERS	INCHES					
DIM	MIN	MAX	MIN	MAX				
А	2.87	3.12	0.113	0.123				
В	0.66	0.66 0.91		0.036				
С	C 0.66 0.91 0.026 0.036							
NOTES 1. Controlling dimension: millimeters.								



TAPE AND REEL

05572



SPECIFICATIONS												
REEL DIA.	TAPE WIDTH	A0	В0	ко	D	E	F	W	PO	P2	Р	tmax
178mm (7")	8mm	1.55 ± 0.10	2.90 ± 0.10	1.35 ± 0.10	1.50 ± 0.10	1.75 ± 0.10	3.50 ± 0.05	8.00 ± 0.30	4.00 ± 0.10	2.00 ± 0.05	4.00 ± 0.10	0.25
NOTES												

1. Dimensions are in millimeters.

2. Surface mount product is taped and reeled in accordance with EIA-481.

3. Suffix - T73 = 7" Reel - 3,000 pieces per 8mm tape.

4. Marking on Part - marking code (see page 2).

ORDERING INFORMATION								
BASE PART NUMBER LEADFREE SUFFIX TAPE SUFFIX QTY/REEL REEL SIZE TUBE QTY								
PAM1IVN27 N/A -T73 3,000 7" N/A								
This device is only available in a Lead-Free configuration.								

COMPANY INFORMATION

COMPANY PROFILE

In business more than 20 years, ProTek Devices[™] is a privately held semiconductor company. The company offers a product line of overvoltage protection and overcurrent protection components. These include transient voltage suppressor array (TVS arrays) avalanche breakdown diode, steering diode TVS array and electronics SMD chip fuses. These components deliver circuit protection in electronic systems from numerous overvoltage and overcurrent events. They include lightning; electrostatic discharge (ESD); nuclear electromagnetic pulses (NEMP); inductive switching; and electromagnetic interference (EMI) / radio frequency interference (RFI). ProTek Devices also offers LED wafer die for ESD protection and related high frequency products.

CONTACT US

Corporate Headquarters

2929 South Fair Lane Tempe, Arizona 85282 USA

By Telephone

General: 602-431-8101 Sales: & Marketing: 602-414-5109 Customer Service: 602-414-5114 Product Technical Support: 602-414-5107

By Fax

General: 602-431-2288

By E-mail:

Asia Sales: <u>asiasales@protekdevices.com</u> Europe Sales: <u>europesales@protekdevices.com</u> U.S. Sales: <u>ussales@protekdevices.com</u> Distributor Sales: <u>distysales@protekdevices.com</u> Customer Service: <u>service@protekdevices.com</u> Technical Support: <u>support@protekdevices.com</u>

ProTek Devices (Asia Pacific) Pte. Ltd.

8 Ubi Road 2, #06-19 Zervex Singapore - 408538 Tel: +65-67488312 Fax: +65-67488313

Web

www.protekdevices.com

COPYRIGHT © ProTek Devices 2018 - This literature is subject to all applicable copyright laws and is not for resale in any manner.

SPECIFICATIONS: ProTek reserves the right to change the electrical and or mechanical characteristics described herein without notice.

DESIGN CHANGES: ProTek reserves the right to discontinue product lines without notice and that the final judgement concerning selection and specifications is the buyer's and that in furnishing engineering and technical assistance. ProTek assumes no responsibility with respect to the selection or specifications of such products. ProTek makes no warranty, representation or guarantee regarding the suitability of its products for any particular purpose, nor does ProTek assume any liability arising out of the application or use of any product or circuit and specifically disclaims any and all liability without limitation special, consequential or incidental damages.

LIFE SUPPORT POLICY: ProTek Devices products are not authorized for use in life support systems without written consent from the factory.