VECU Vanson Electronics (NanHai) Co., Ltd.

Luocun Industrial zone Nanhai District Foshan city

Guangdong Province China Eail: fsveco@veco.com.cn

廣東省佛山市南海區羅村工業區 郵編:528226

Specification

規格書

品名 (Product Name)	揚聲器 (Speaker)
料號 (Model No.)	P1609KFG08K5-027

Revision History				
Version	Date	Description	Author	
00	2016/12/28	Preliminary	CXY	

核準 (Approval)	高紅華	2016/12/28
審査 (Check)	曾憲財	2016/12/28
設計(Designer)	胡崢嶸	2016/12/28
制作 (Author)	蔡杏儀	2016/12/28

VECTI Vanson Electronics(Nanhai) Co., Ltd.

Luocun Industrial zone Nanhai District Foshan city Guangdong Province China

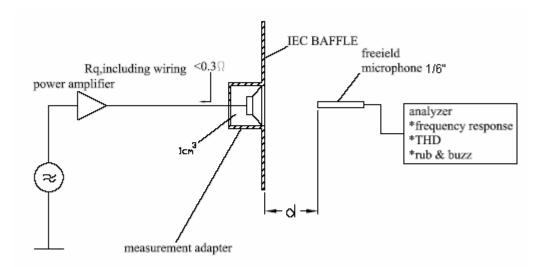
TEL: +86-757-8126 6388 FAX: +86-757-8126 6389 E-mail: fsveco@veco.com.cn

	TEL: + 86-757-8126 6388 FAX: + 86-757-8126 6389 E-mail: fsveco@veco.com.cn		
1.	MODEL:	P1609KFG08K5-027	
2	Cone and edge type:	composite	
3	Dimension & Weight &Type	Outer Diameter 16 * 9 mm	
		Baffle Opening mm	
		Height Refer to drawing Weight Grams	
4	Magnet	Materials NdFeB Size 11.1*4.9*1.15mm	
5.	Impedance	8 Ω ± 15 %,	
6.	Power Rating	Normal 0.1 Watts Maximum 0.2 Watts Sine Wave in free air	
		Normal 1 Watts Maximum 1.2 Watts Sine Wave in 1cc box	
7.	Resonant Frequency	480 ± 20 % Hz in free air	
		850 ± 20 % Hz in 1cc box	
		94 ± 3 db 1Watt • 0.1 Meter in 1cc box	
		Average at 800, 1000, 1200, 1500 Hz	
9.	Frequency Range	Fo ~ 20K Hz. Average SPL - 10 db. In 1cc box	
10.	Distortion	5 % Maximum At 1000 Hz. 1 Watt • 0.1 Meter in 1cc box	
11	Abnormal Sound test	Must be Normal Tested By 2.83 Volts. Sine Wave in 1cc box	
12	Load Test	Pink noise with HPF 2.83 Volts. (RMS.) 96 Hours. in 1cc box	
13	Polarity	Diaphragm shall move Forward while Apply a Positive DC Signal to the " + " or " Marked " Terminal.	
	ove Measuring condition under	temperature : 15~35℃ R.H. 25 ~75%. According to standard	
Mechanical and vibration test			
14	High Temperature	+ 60 ± 2 °C Humidity Random for 96 Hours. (GB2423.2-81)	
15	Low Temperature	− 25 ± 2 °C Humidity Random for 96 Hours. (GB2423.1-81)	
16	Humidity	+ 40 \pm 2 °C Relative Humidity (RH) 90 ~ 95 % 96 Hours. (GB5170.18-87)	
17	Vibration	Frequency 30 ± 15 Hz, Amplitude 1.5 mm for 3 Hours. (GB11606.8-89)	
18	Drop test	75 CM free falling on Concrete floor, 10 times. (GB2423. 8-81)	
After test leave speakers at room temperature for 1 hour, SPL shall not deviate by \pm 3 db from pre-test Measurement, and meet above spec. item 6. 7. 8. 9. 10.			
19	Temperature Cycle test	- 25 ~ + 60 °C 4 Cycles Temperature test. (GB5170.18-87)	
After test leave speakers at room temperature for 1 hour, SPL shall not deviate by \pm 4 db from pre-test Measurement, and meet above spec. item 6. 7. 8. 9. 10.			

Please refer to next pages for more detailed testing method.

Test method and User precaution.

- Characteristics measured according to standard GB/T 12060.5-2011
 - 1.1 Except other specified, measuring are under Temperature 15~35℃ R.H. 25 ~75%
 - 1.2. Judgement condition Temperature 20 ±2 R.H. 63~67%
 - 1.3 .Product shelf life is valid for 12 months only.
- 2. Output Sound Pressure Level (S.P.L.) and distortion testing setup



Environment & Mechanical test:

3.1 High Temperature: GB2423.2-81

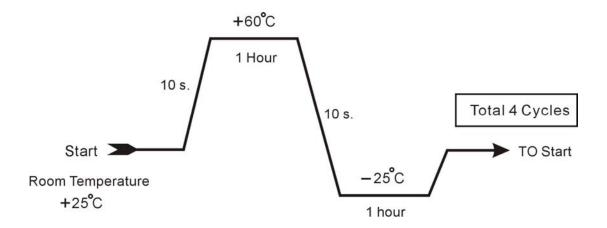
After exposure the speaker in the + 60 \pm 2 °C chamber for 96 hours, then leave the speaker at room temperature for 1 hour, the SPL should not deviate by \pm 3 db, and resonant frequency should not deviate by \pm 50 Hz, compare with pre-test measurement.

3.2 Low Temperature: GB2423.1-81

After exposure the speaker in the -25 ± 2 °C chamber for 96 hours, then leave the speaker at room temperature for 1 hour, the SPL should not deviate by \pm 3 db, and resonant frequency should not deviate by \pm 50 Hz, compare with pre-test measurement.

3.3 Temperature cycle: GB5170.18-87

After exposure the speaker in the chamber, temperature cycle setting as below shows, SPL should not deviate by \pm 4 db, and resonant frequency should not deviate by \pm 80 Hz, compare with pre-test measurement.



3.4 Humidity: GB5170.18-87

After exposure the speaker in the $+ 40\pm2$ °C, relative humidity 90% ~ 95% chamber for 96 hours, then leave the speaker at room temperature for 6 hours, the SPL should not deviate by ±3 db, and resonant frequency should not deviate by ±50 Hz, compare with pre-test measurement.

3.5 Vibration: GB11606.8-89

Frequency 30 ± 15 Hz, Amplitude 1.5 mm for 3 Hours. After test, SPL shall not deviate by ±3 db from pre-test measurement,

3.6 Load test: GB/T 12060.5-2011

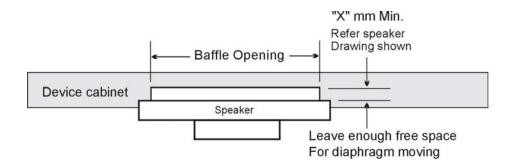
Speaker should not fail after apply 20 \sim 20K Hz Pink noise with HPF rated power input (RMS), 96 hours. After test, SPL shall not deviate by ± 3 db from pre-test measurement,

3.7 Drop test: GB2423. 8-81

75 cm free falling on concrete floor, 10 times. After test, SPL shall not deviate by ± 3 db from pre-test measurement,

4. Mounting precaution

In order to keep speaker work normally, there shall leave enough free space for diaphragm moving, minimum distance required is marked in speaker mechanical drawing.



Measuring & standard referenced

Abstract from GB/T12060.5-2011 and IEC 60268-5:2007 methods of measurement for main characteristics of loud speakers.

5.1 Rated sine voltage.

It is stipulated by manufacturer, sine signal voltage that make speaker work continuously in rated frequency range, but the speaker wouldn't be damaged heartily or mechanically. The persist time of the voltage is 1 hour.

5.2 The rated sine power.

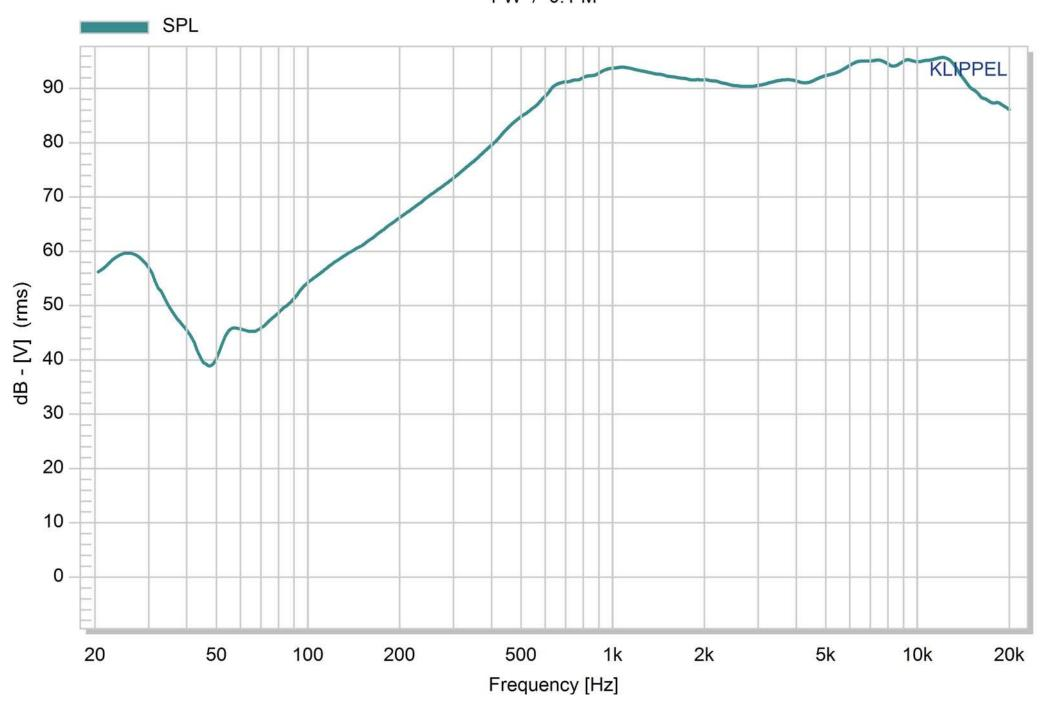
The rated sine power is corresponding with the rated sine voltage, its definition is U_s^2/R , Us indicates the rated sin voltage, R indicates the rated impedance.

5.3 The rated noise power.

The rated noise power is corresponding with the rated noise voltage, its definition is U_n^2/R , Un indicates the rated noise voltage, R indicates the rated impedance.

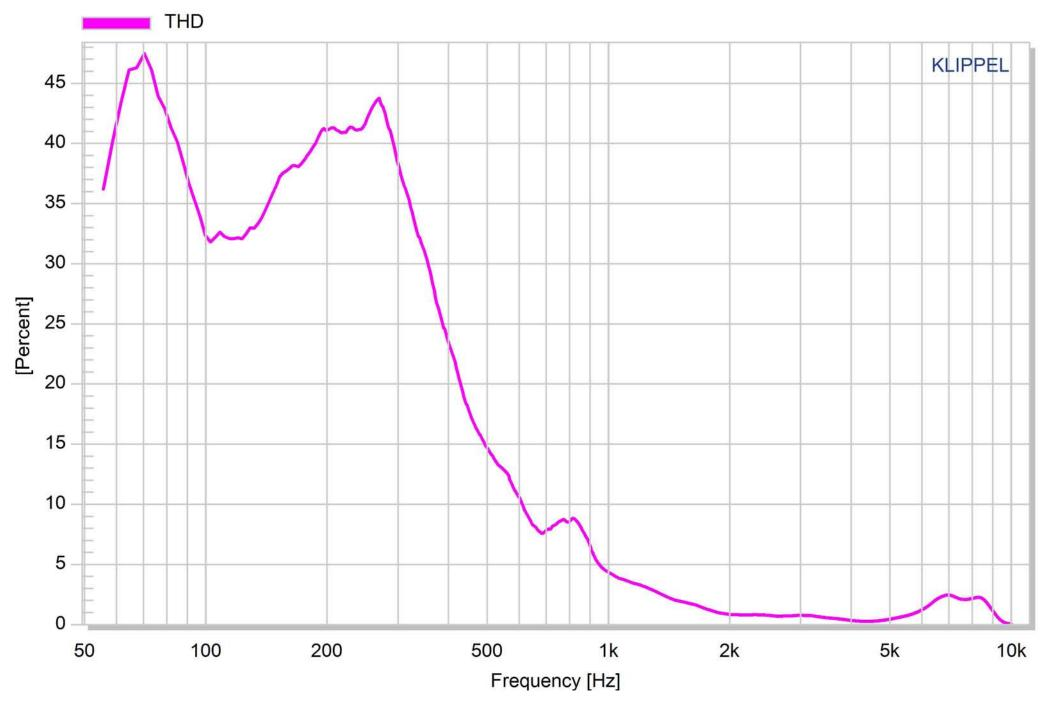
P1609KFG08K5-027 + 1cc box

1 W / 0.1 M



P1609KFG08K5-027 + 1cc box

1 W / 0.1 M



P1609KFG08K5-027 + 1cc box

